

# **Installation Guide**

**Coolgear, Inc.** Version: 1.0 Date: 04/17/2024



## **Table of Contents**

1. Introduction	2
3. Hardware Installation	3
4. Checking the USB3.0 Hub Installation	4
5. Environmental Specifications	4
4. Checking the USB3.0 Hub Installation	3 4 4

### **Revision History**

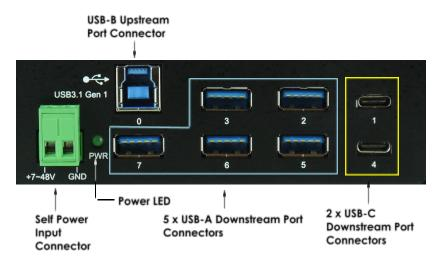
Revision	Date	Comments
1.0	04/17/2024	First Release

# **1. Introduction**

Thank you for purchasing Coolgear's 7-Port USB3.1 Gen 1 Type-C Metal Hub. It provides an ideal solution to expand 7 USB3,1 ports (2 USB-C and 5 USB-A connectors) from one single USB3.1 host port. It provides a self power input (+7~48V DC from 2-pin Terminal Blocks) to provide enough power on USB3.1 downstream facing ports.

Features:

- ✔ Compliant with USB3.1 Gen 1 Specifications
- ✔ Rigid Wall and DIN RAIL Mountable Metal Case
- ✔ Provides 7 (2 USB-C and 5 USB-A) Downstream USB3.1 Facing Ports
- ✓ Supports 5Gbps (Super-speed), 480Mbps (High-speed), 12Mbps Full-speed) and 1.5Mbps (Low-speed) Speed
- ✓ Supports 15KV ESD Surge Protection
- ✔ Multi Transaction Translators (TT) per Hub
- ✓ Support USB Battery Charging: CDP and DCP modes
- 2. Connector Layout

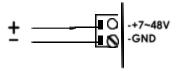


- **Power LED:** Turns on indicates the hub was powered by either the Bus-Power or the Self-Power.
- USB-B Upstream Facing Port Connector: The Type-B connector from upstream USB3.1 port. It is connected from the host or another USB3.1 hub's downstream facing port.
- USB-C Downstream Facing Port Connectors: The two small 24-pin USB-C connectors are fully reversible-plug connectors for USB devices and USB cabling.
- USB-A Downstream Facing Port Connectors: There are 5 USB-A connectors for standard USB3.1 and Legacy USB2.0/1.1 devices.
- Self Power Input Connector: This 2-pin (one pin plus voltage and the other pin is GND) terminal blocks is used to connect a wide range power source to self-power the hub, the voltage can be in the range from +7V to 48V DC.



# Warning!!

Please make sure the polarity of the input power should be correctly match the terminal block pins



## 3. Hardware Installation

- Use static electricity discharge precautions. 1. Remove possible static discharge potential from any objects that the hub may come in contact with before installation. This can be accomplished by touching a bare metal chassis rail after you have turned off the power.
- 2. Apply DC power (range from +7V to 48V) to the 2-pin Terminal Block Connector. The hub was bus-powered by the upstream USB port (USB-B connector), this terminal block connector is to add power to ensure enough power for the 7 downstream ports.
- 3. Connecting USB Host cable: The host cable can be a standard B-to-A or B-C USB3.1 cable (depends on the host port's connector type). Please connect the type-A (or Type-C) end connector of the cable to your USB host port, then connect the type-B end connector to this hub. Since the USB hub is plug-and-play, you don't have to turn off your host computer when installing the hub.

Note: In some cases, you will see an error message saying that the USB Hub caused the USB bus power over the current limit. Please ignore this message since the hub is hot plug and its power capacitor will cause a very short period of current. It will NOT affect your USB function.

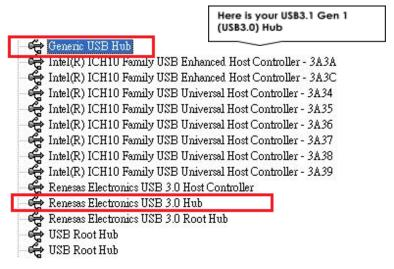
- 4. Connect the USB devices to the downstream ports of this hub.
- 5. Mount your hub on the wall or DIN RAIL if required.



# 4. Checking the USB3.0 Hub Installation

To check the USB3.1 Gen 1 hub installation in Windows device manager, please follow the following steps:

- 1. Click Start 🛛 Control Panel 🖓 System 🖓 Device Manager button
- 2. Double click Universal Serial Bus Controller
- 3. Double click **Generic USB Hub**, the message will show that this device is working properly.



## **5. Environmental Specifications**

Operating temp.:	0 to 70°C (32 to 158°F)
Operating humidity:	5 to 95% RH
Dimensions (LxWxH):	5.23"(L)x2.42"(W)x1.43"(H) (13.30x6.15x3.63 cm)

# COOLICET USB Charging & Connectivity Experts 7-Port USB3.1 Gen 1 Type-C Metal Hub – Installation Guide 5

### **Contact Us:**

Coolgear Inc.
5120 110th Avenue North
Clearwater, Florida 33760 U.S.A.

Toll Free: 1 888-688-2188 Local: 1 727-209-1300 Fax: 1 727-209-1302

Safety	<ul> <li>Read the entire Installation Guide before implementing this product for your application. This guide contains important information about electrical connections that must be followed for safe and proper operation.</li> <li>Inspect the product closely for visual defects before putting it to use.</li> <li>Keep away from areas where moisture builds, this product contains electrical components that can be damaged by moisture build up, this can adversely affect your equipment connected to it.</li> <li>Do not disassemble the product. Handling the product's internal components can expose it to ESD (Electro-Static Discharge) hazards that can affect the function of the device.</li> <li>If this product is not functioning properly, email our support team at support@coolgear.com.</li> </ul>
--------	--

# **USB CHARGING & CONNECTIVITY EXPERTS**

### Within Every Great Machine

For over 20 years our rugged, off-the-shelf USB hubs, chargers, and serial products are ready to go for your next project. Based in the US, Coolgear has successfully engineered and deployed millions of connectivity solutions into industrial, medical, automotive, commercial, and aerospace industries.

We understand the importance of reliability, build quality, & consider all our customers' applications as critical, wanting to ensure long-lasting event-free integrations.

### **Compliance Statement**

View compliance within the product's respective Technical Data Sheet, found on the product's online listing.

### **Technical Support**

When you reach out to Coolgear support, you'll find yourself in the hands of a solution-oriented and knowledgeable expert ready to answer whatever question you throw at them. If you ever need help with your product, visit coolgear.com/support for support tickets, downloads, and other support resources. For the latest drivers, please visit coolgear.com/download.

### **Product Standard Warranty**

One (1) Year Warranty from Date of Purchase Invoice. Coolgear will repair or replace any Product determined to be defective and which has been returned, at your risk and expense, to Coolgear. Where Coolgear determines in its sole

# COOLICET USB Charging & Connectivity Experts 7-Port USB3.1 Gen 1 Type-C Metal Hub – Installation Guide 6

judgment that repair or replacement of such Product is not reasonable, Coolgear will keep the non-conforming Product and refund to you the amount you paid for such Product. Returned Products shall be subject to the balance of the Warranty Period otherwise applicable. Any reconditioned parts used by Coolgear shall be subject to all the same provisions as otherwise applicable to new parts. THE FOREGOING DESCRIBES COOLGEAR'S SOLE LIABILITY, AND YOUR SOLE REMEDY, FOR ANY BREACH OF WARRANTY. IF YOU DO NOT AGREE WITH THE TERMS OF THIS LIMITED WARRANTY, YOU MUST RETURN THE PRODUCTS UNUSED AND IN THEIR ORIGINAL CONTAINERS TO YOUR ORIGIN OF PURCHASE.

#### **Limitation of Liability**

This Limited Warranty does not cover: (i) defects or damages resulting from natural causes, casualty, accident, misuse or abuse, neglect, alterations, service or repair by other than Coolgear, including without limitation by you; (ii) improper installation or de-installation, operation or maintenance, improper connections with peripherals or other causes not arising out of defects in the materials or workmanship of Products; (iii) any Product for which the warranty sticker has been removed, modified or defaced; (iv) normal wear and tear; (v) damage to or loss of repaired or replaced Products during shipping by Coolgear except when such damage or loss is caused by poor or inadequate packaging by Coolgear; or (vi) Products purchased outside the United States. UNDER NO CIRCUMSTANCES WILL COOLGEAR BE LIABLE FOR ANY LOSS OF USE, INTERRUPTION OF BUSINESS OR ANY INDIRECT, SPECIAL, INCIDENTAL, PUNITIVE OR CONSEQUENTIAL DAMAGES OF ANY KIND (INCLUDING LOST PROFITS) REGARDLESS OF THE FORM OF ACTION WHETHER IN CONTRACT, TORT (INCLUDING NEGLIGENCE), STRICT PRODUCT LIABILITY OR OTHERWISE, EVEN IF COOLGEAR HAS BEEN ADVISED OF THE POSSIBILITY OF SUCH DAMAGES. IN NO EVENT SHALL THE TOTAL LIABILITY OF COOLGEAR HAS BEEN ADVISED OF THE POSSIBILITY OF SUCH DAMAGES. IN NO EVENT SHALL THE TOTAL LIABILITY OF COOLGEAR HAS BEEN ADVISED OF THE GREATER OF \$50.00 OR THE AMOUNT YOU ACTUALLY PAID FOR THE PRODUCT GIVING RISE TO SUCH LIABILITY, REGARDLESS OF THE CAUSE OF ACTION, IN CONTRACT, TORT, STRICT LIABILITY OR OTHERWISE. NOT ALL JURISDICTIONS ALLOW SUCH LIMITATIONS OF DAMAGES SO THE FOREGOING LIMITATIONS MAY NOT APPLY TO YOU.

© 2024 Coolgear, Inc. All Rights Reserved. All products and accompanying digital documentation including images are the property and / or trademarks of Coolgear Inc. Coolgear Inc. are continuously improving upon its products. Product specifications are subject to change without notice.